

In-pipe condition assessment of cast iron trunk mains – a new approach


Twenty65 Annual Conference, Manchester, 26-27 March 2019

Tim Evans Water Network Innovation Manager

Overview

- Thames Water's trunk mains
- Trunk main condition the problem
- Overview of our trunk main innovation project
- Fast-track field trial
- Trunk main test rig at Kempton
- Trialing technologies
- Future use of in-pipe condition assessment
- Summary







Thames Water's trunk mains

Our network

- 2,600 ML/d
- 9 million customers
- 3,600km of trunk mains
- Diameters up to 60" (1500mm)
- Laid up to 200 years ago
- Predominantly cast iron



Key influences

- Leakage
- Burst risk
 - Supply interruption
 - Flooding
- Long-term research activities
- Late 2016 trunk main bursts
 - Independent forensic review
 - Internal strategic review

Strategic management

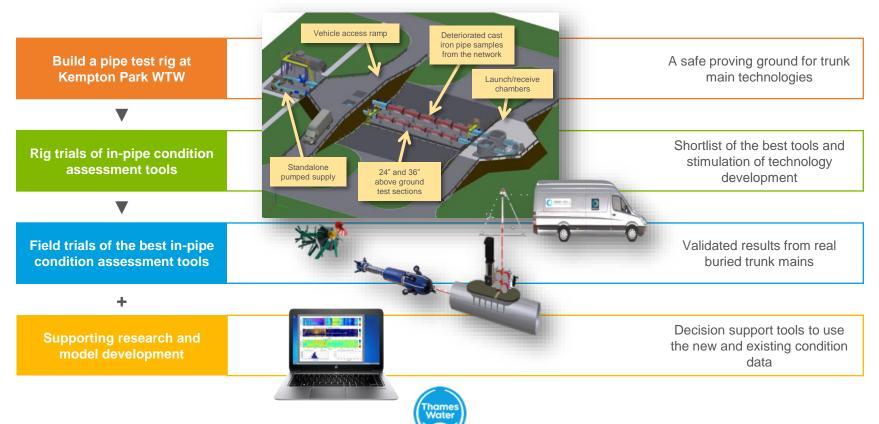
- Modelling
 - Consequence and likelihood of failure
 - Range of input data including routine spot NDT inspections
- Intervention toolkit
 - Contingency planning
 - Leakage surveys and valve checks
 - Online monitoring systems
 - Replacement/rehabilitation



Trunk main condition – the problem



Overview of our trunk main innovation project





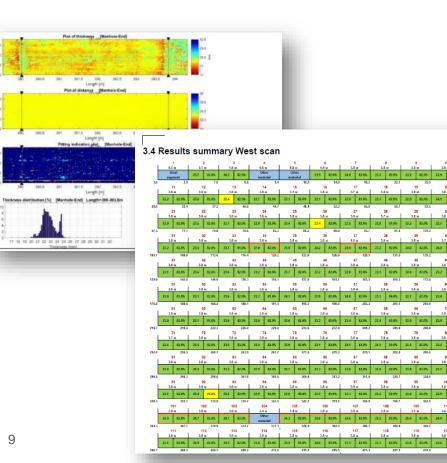














14

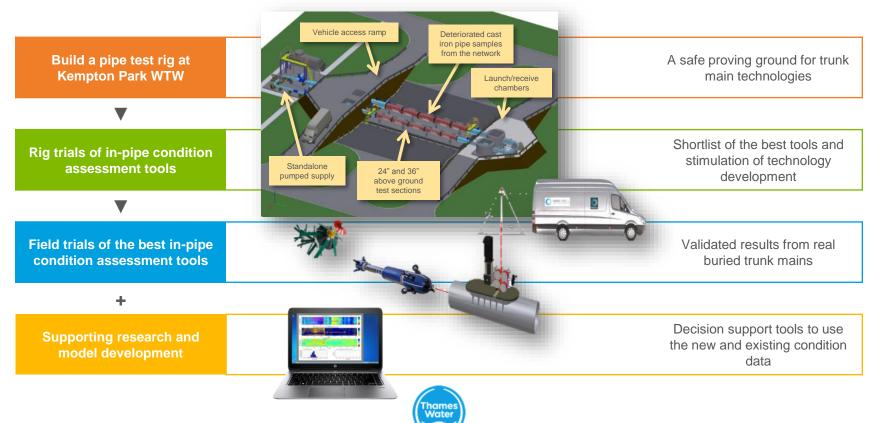
calibration features ground strips 13-50mm wide × 1-3mm deep



validation features single/clustered drilled holes dished patches 18-260mm diameter × 8-16mm deep

Follow-up development of the sensors and analytics by the service provider is ongoing.... a deferred success?

Overview of our trunk main innovation project



Site clearance





Trunk main test rig





Due to be completed Spring 2020

Vehicle access ramp

Deteriorated cast iron pipe samples from the network

24" and 36" above ground test sections

Launch/receive chambers

Barhale PICK EVERARD

Draft design

Standalone pumped supply

Trialing technologies

Key requirements

- Benign effect on water quality
 - No damage to internal surface
 - Approved materials
- Able to assess long lengths of thick cast iron at high resolution
 - Wall thickness
 - Corrosion defects
 - Casting defects
 - Cracks



Market research

- Our own experience, contacts and research
- Water industry sources, e.g.





•

ADVANCED CONDITION ASSESSMENT & PIPE FAILURE PREDICTION PROJECT

Call for innovation ENERGY INNOVATION CENTRE



Approach

- Publicise the industry's collective needs (opportunities)
- Collaborative trials to evaluate and validate robustly
- Share results to maximize value for all
- Endorsed by:



Future use of in-pipe condition assessment

Investment in a targeted main without an in-pipe condition survey replace Future Largely unknown condition viability of Reduced cost for surveys if the overall this result isand with an in-pipe condition survey (£) project? typical? All good condition replace replace Isolated poor condition replace Region of poor condition $\sqrt{\mathbf{x}}$ replace Scattered poor condition x replace All poor condition x





What's the problem?

• We need to be able to assess the condition of cast iron trunk mains better, in order to increase the efficiency of mains replacement activities that reduce the risk to our customers and society

And what is the 'new approach'?

- Raising awareness in the wider market of our in-pipe condition assessment needs
- Providing a purpose-built test bed to enable detailed evaluation of in-pipe devices without risk to customers or our network
- Working collaboratively to maximise the value to us, other UK water companies, and the technology suppliers
- Making sure the research and modelling keep pace



Thank you

